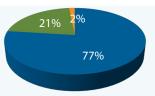
Interval Fund and Nontraded CEF Review: Second Half 2016




Blue Vault Sample Fund





Cash & Equivalents to Total Assets Ratio	21.5%
Fund Type	Interval Fund
Asset Type	Diversified Real Estate Blue Vault Partners, LLC
Sponsor/Advisor	Blue Vault Partners, LLC
Sub-Advisors	. IFCEF Research and BV Sample Management
Fiscal Year Ending	September 30, 2016





Investment Strategy

The fund's objective is to generate return comprised of both current income and capital appreciation with moderate volatility and low correlation to broader markets. It intends to achieve this by strategically investing across multiple private institutional real estate funds as well as a diversified set of public real estate securities.

Management

The fund is advised by Blue Vault Partners, LLC, which oversees the management of the fund. For screening and selection of private real estate funds, the Company utilizes the sub-advising relationship of IFCEF Research. For public real estate securities, the Company utilizes a sub-advising relationship with BV Sample Management.

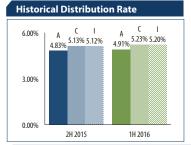
Blue Vault Partners, LLC ("Blue Vault"), mission is to provide the most in-depth and thorough research available in the nontraded REIT, BDC, CEF and Interval Fund industries to help educate financial advisors and help protect investors.

IFCEF Research- Fund research is performed and provided by Jared Schneider, Managing Partner at Blue Vault.

BV Sample Management - All information on this page is fictional and provided as a visual aid/ example of what an actual fund page provides.

Net Offering Proceeds









Portfolio by Asset Type (as of 6/30/16)



Portfolio Composition				
Top Portfolio Holdings as of 6/30/16	%	\$ Mil.		
ABC Properties Fund LP	34.9%	\$312.7		
DEFLP Fund	13.7%	\$95.2		
GHI Property Fund	7.3%	\$44.3		
JKL LP	6.4%	\$33.7		
MNO Markets Fund	4.2%	\$31.8		

Class	2016 YTD	2015
Class A	4.63%	7.13%
Class C	4.27%	N/A
Class I	4.91%	N/A

Contact Information

Repurchased Shares



Key Statistics	
Fund Operating Expense Ratio	2.31%
Annual Management Fee	1.25%
Leverage Ratio*	16.4%
GAAP Earnings — Payout Ratio	64.3%
Expense Support % of Distribution	3.1%
	•

https://www.bluevaultpartners.com Blue Vault Sample Fund

407 East Maple Street, Suite 305 Cumming, GA 30040

877-256-2304

© 2016 Blue Vault Reports. All rights reserved. The information contained herein is not represented to be guaranteed, complete or timely, Past performance is not indicative of future results. The reproduction and distribution of the Blue Vault Partners, LLC Interval Fund and CEF Review should not be considered investment advice. For additional information please call 877-256-2304.